

Shown in Satin Stainless Steel.

#### UPDATED 8/15

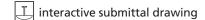
## 716 ADA LED Optional

## MEDALLION WET LOCATION

# s Design bility















#### **FEATURES**

- ADA compliant
- Natural solid metals ensure longevity.
- Available with optional perf shield.

#### **ECO INFO**

**METALS:** Metal parts have the highest available recycled content for lower emboidied energy and are valuable and recyclable at the end of the products useful life. For more information see "GENERAL INFO"

**FINISHING:** Solid, natural metal finishes are hand satined. No paint or lacquer is used in order to avoid pollution associated with the manufacture and application of these substances.

Paint finishes are low VOC and oven cured..

**ENERGY:** Designed exclusively for compact fluorescent lamps using HPF electronic ballasts or LEDs.

#### **MATERIALS**

- Solid bronze or stainless steel metalwork.
- Aluminum is used for painted finishes.

Learn more about Natural Bronze click here

#### **FINISHES**

NBZ	Natural Bronze	SGW	Semi-Gloss White
SSS	Satin Stainless Steel	SGBZ	Semi-Gloss Bronze
SGB	Semi-Gloss Black	CCP	<b>Custom Color Painted finish</b>

Standard metal finishes are hand satined. Other metal finishes are available. Contact factory.

#### **LAMPING**

2-CF13TT,2Gx7 base or 2-CF26W DTT, G24q base. Lamps not included.

**LED:** 1-9W array, 1210 lumens, 3000K & 80CRI. LED array is included in a holder and is replaceable.

#### **BALLAST/DRIVER**

**CF:** Integral electronic HPF, 120V/277V. **LED:** Integral HPF electronic, 120/277V and is 0-10V dimmable. 2-wire triac dimming available for 120V.





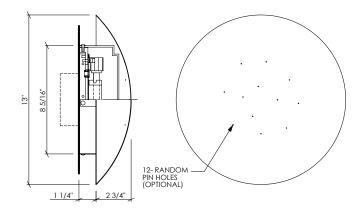
#### Shown in Natural Bronze with optional random perforations.

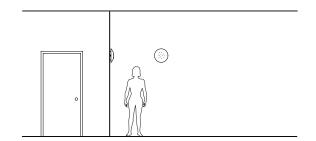
## OPTIONS

**SHIELD:** Random decorative perforations available shown above, specify **PERF.** (ADA compliant.)

**EMERGENCY BATTERY PACK:** Remote mounted EBP, specify **REM**. Not available for **LED**.

# **716**WET LOCATION





#### **VARIATIONS / MODIFICATIONS**

- Special finishes
- Addition of decorative detail
- Custom laser cut patterns

MOUNTING: Standard J-box or plaster ring.

WEIGHT: 3 lbs

### SPEC GUIDE SAMPLE SPEC: 716-CF2/13-120-SSS-PERF

CAT# - LAMPING -VOLT - FINISH - OPTION **1**716 ☐ CF2/13 **□** 120 □ NBZ ☐ PERF ☐ CF2/26 **□** 277 DIM □ SSS ☐ REM □ LED1/9 □SGB □ SGW □SGBZ ☐ CCP

Learn more about Natural Bronze click here





Our fixtures are handcrafted here in the USA using the highest quality materials.

