

UPDATED 8/15 110-13 110-17



# **LUMINOUS BOWL**



Shown in matte white finish.



#### **FEATURES**

- Simple clean design.
- Available in 13" & 17" dia.
- Tool-free relamping.

#### **ECO INFO**

**ENERGY:** Designed exclusively for compact fluorescent lamps.

#### MATERIALS

- Cold rolled steel body.
- Luminous bowl is white acrylic

#### **FINISHES**

- **MW** Matte White SNK Satin Nickel
- **CCP** Custom Color Painted finish

#### LAMPING

- 110-13: CF: 1-T5 22W circline. Lamp not included. LED: 2-9W LED arrays, 1210lm each.
- 110-17: CF: 1-T5 40W or 55W circline. Lamps not included. LED: 3-9W arrays, 1210lm each.

LED arrays are 3000K, 80 CRI and are replaceable with quick connects.

#### BALLAST

CF: Integral electronic HPF, 120V/277V. LED: Integral driver is multi-volt 120/277 and is 0-10V dimmable.





13" Shown in Satin Nickel.



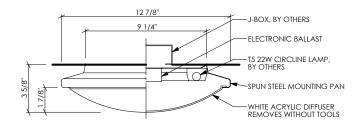
17" Shown in Matte White.

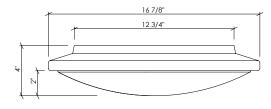
## **OPTIONS**

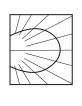
**EMERGENCY BATTERY PACK:** Remote mounted EBP, specify **REM**.

# 110-13 110-17

## LUMINOUS BOWL

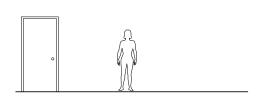






### PHOTOMETRICS

Lighting Sciences Report No. 26214 Fixture tested with 1-CF26W rated at 1800lm. Fixture Efficiency: 31.5% Distribution for LEDs is the same; adjust rated lumens accordingly.



MOUNTING: Standard J-box or plaster ring.

WEIGHT: 3 lbs

## **SPEC GUIDE** SAMPLE SPEC: 110-13-T5/22-120-MW

